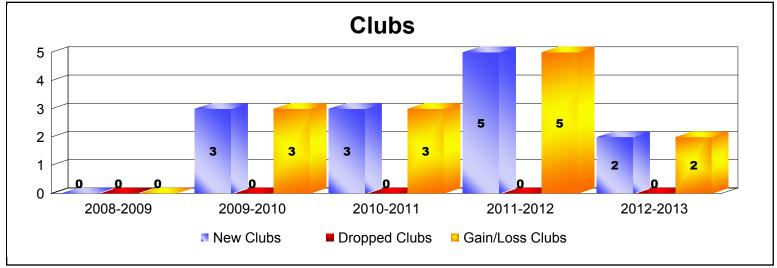
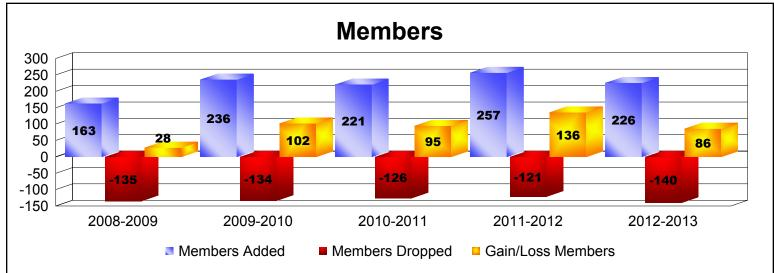
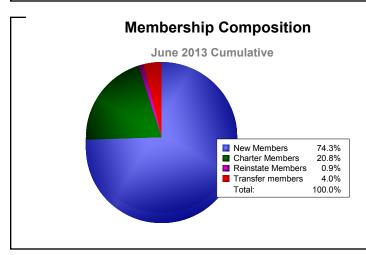
District 111MS

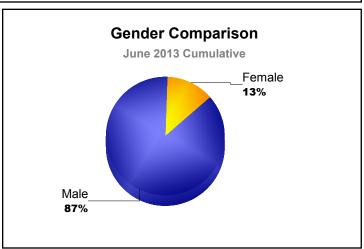
As of June 2013 Cumulative

Year	New Clubs	Dropped Clubs	Gain/ Loss Clubs	New Members	Charter Members	Reinstate Members	Transfer Members	Total Member Added	Total Members Dropped	Gain/ Loss Members
2008-2009	0	0	0	146	0	5	12	163	-135	28
2009-2010	3	0	3	152	70	3	11	236	-134	102
2010-2011	3	0	3	138	75	0	8	221	-126	95
2011-2012	5	0	5	120	125	2	10	257	-121	136
2012-2013	2	0	2	168	47	2	9	226	-140	86
Average	3	0	3	145	63	2	10	221	-131	89









MBR0065 Page 1 of 1 9/12/2013 11:17:21AM